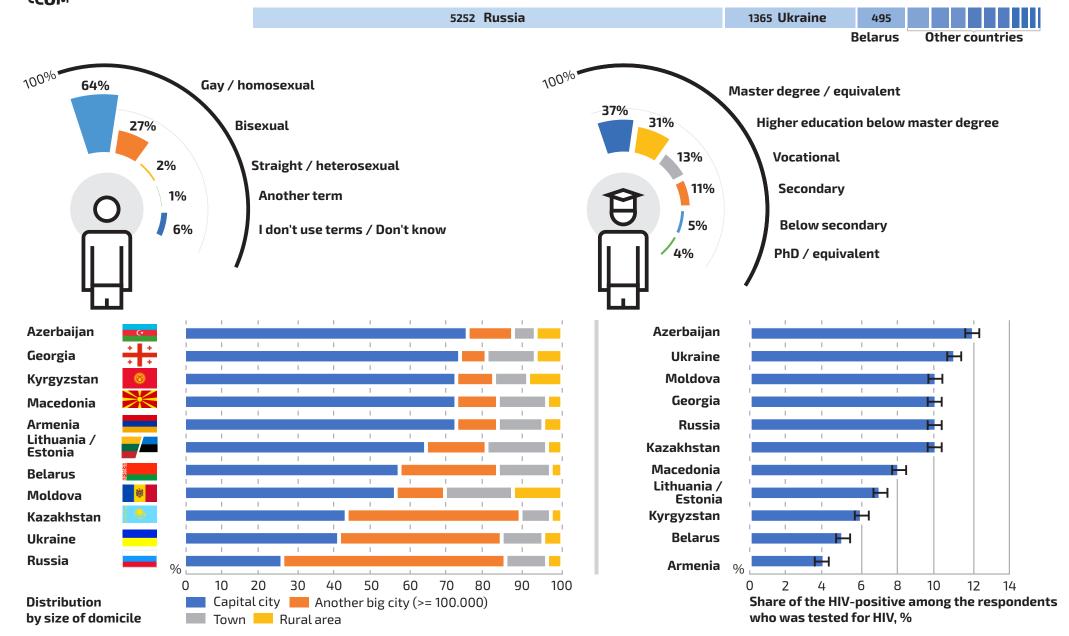




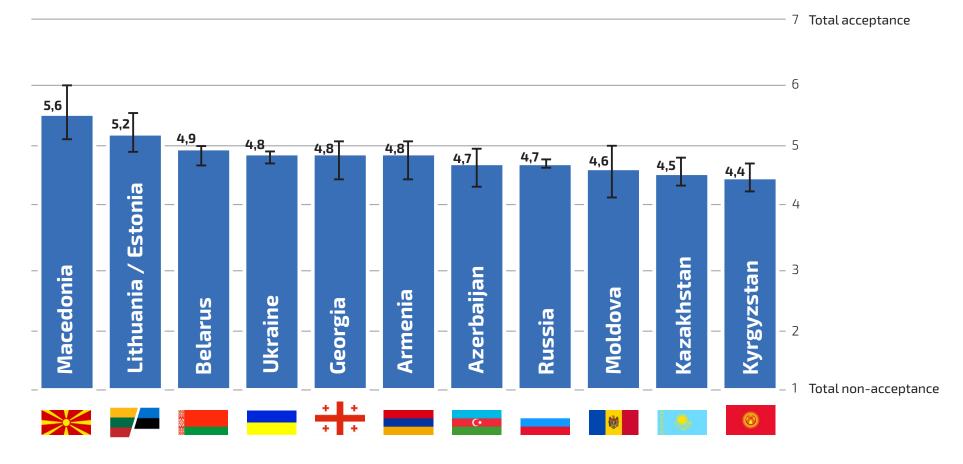
Most of respondents are young, highly educated, employed, irreligious big cities' inhabitants

8239 respondents from 12 countries





Average acceptance of homosexuality by MSM in 12 countries



Acceptance of own homosexuality prevails over its rejection among the surveyed MSM.

Important: the sample was not statistically representative.

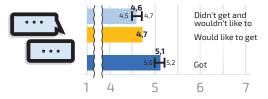
Results should be applied very cautiously to overall MSM populations in respective countries.

Associations between the coverage by MSM services and internalized homonegativity.

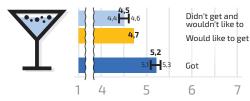


Scale of own homosexuality acceptance (aka Short Internalized Homonegativity Scale). 1 - Total non-acceptance, 7 - Total acceptance

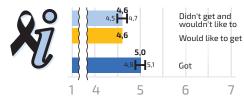
Communication with other MSM



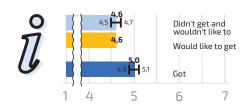
Joint events with MSM



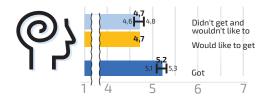
Information about HIV & STIs



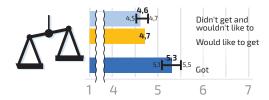
Information about sexual health



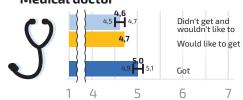
Psychologist



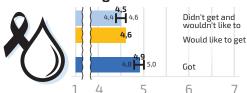
Lawyer



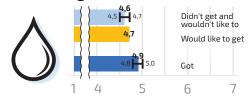
Medical doctor



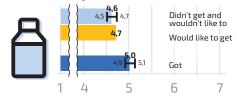
Free HIV testing



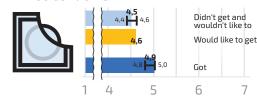
Free testing for other STIs



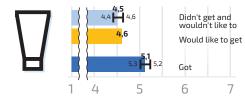
Free antiseptics



Free condoms



Free lubricants



Associations between IH and prevention programs.

Greater homosexuality acceptance is related to more regular testing for HIV and better coverage by all prevention services. Associations are significant even controlling for other variables.